

GLOBAL STANDARD COOLER AKG-Line HR



GLOBAL STANDARD AKG-Line HR



RUGGED ENVIRONMENT COOLING SYSTEMS

PRODUCT INFORMATION

AKG-Line is a standard line of products from the market leader in high performance aluminium cooling systems. AKG is best known for its world-wide presence, German engineering and extremely reliable product quality on the one hand and very competitive prices on the other hand.

The AKG-Line type series consist of different models for mobile and stationary applications and are available through our global specialist dealer network. This line of products embraces all-purpose complete cooling systems that comply with European or American Standards, is suited for normal or rugged environmental operating conditions, is powered by AC-, DC- or hydraulic-motor-driven fans and is also available with noise-optimized models.

All of AKG's solutions have been developed with stateof-the-art technology, produced in compliance with the highest quality standards and are comprehensively tested in the company's own research and test facility.

FEATURES OF THE HR SERIES

- The coolers are equipped with anti-clogging fins
- High-Performance cooling assemblies
- Hydraulic motor powered fan
- The heat is transferred from the medium to be cooled to the ambient air
- Cooler can be universally used in hydraulic oil, transmission oil, engine oil, lubricating oil and coolant circuits
- For the cooling of mineral oil, synthetic oil, biological oil as well as of HFA, HFB, HFC and HFD liquids and water with at least 50 per cent of antifreeze and anticorrosive additives (other media available)
- Can be exposed to operating pressures of up to 26 bar or 17 bar, depending on model

BENEFITS

- Especially suited for rugged environments. Fin system prevents clogging and is easy to clean
- Highly flexible complete, ready-to-use cooling packages

- Compact and robust design, field-tested during many years of use in rugged real life conditions
- Largest and most comprehensive series of industrial and mobile hydraulic coolers
- Best heat transfer results per given cooler size due to comprehensive research and development
- Highest quality due to professional engineering and in-house manufacturing
- Available from stock or at short notice
- As a standard, equipped with AKG's double-life hollow sections designed to increase cooler service life

FLEXIBLE AKG HOLLOW PROFILE



AKG-Line uses AKG hollow profiles to reduce local peak strains. This way the strength of heat exchangers is significantly increased and their service life time considerably prolonged.

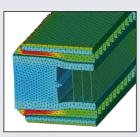
AKG HOLLOW PROFILE FEATURES:

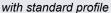
- Reduced Strain:

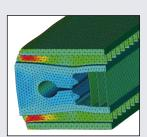
Strength calculations show that when using AKG hollow profiles maximum strain is reduced by a factor of 2

Prolonged Service Life Time:

Extensive rig tests have shown that service life time increases by a factor ranging from 3 to 5







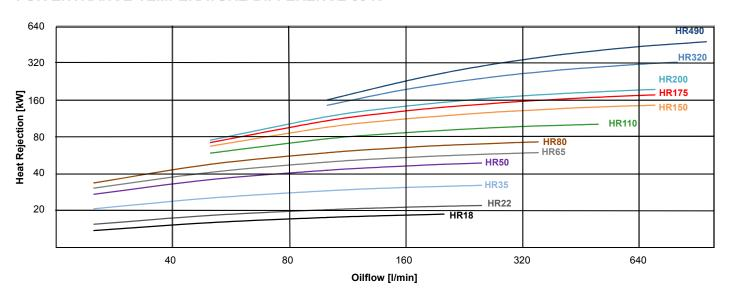
with hollow profile

GLOBAL STANDARD AKG-Line HR



EASY SIZING DIAGRAM

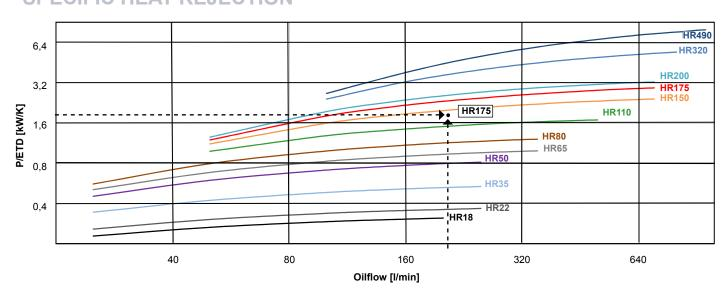
FOR ENTRANCE-TEMPERATURE-DIFFERENCE 60 K





Selection by Specific Heat Rejection		
1. Input Data:		Example
Required Heat Rejection	P =	130 kW
Oilflow through Cooler	V =	200 l/min
Oil Inlet Temperature	T_Oil	90 °C
Cooling Airflow Temperature	T_CAF	30 °C
2. Determination of Specific Heat Rejection:		
Entering-Temperature-Difference	ETD =	90 °C - 30 °C = 60 K
Required Specific Heat Rejection	P/ETD	130 kW/60 K = 2,2 kW/K
3. Select According to Diagram and Result:		Next higher curve HR 175

SPECIFIC HEAT REJECTION



GLOBAL STANDARD AKG-Line HR



TECHNICAL DATA

Model Size	Motor Size (cm³)	Max. Speed (rpm)	Nominal Speed (rpm)	Max. Motor Pressure (bar)	Approx. Noise level (dB(A), 1m)	Approx. Net Weight of Assembly (kg)	Volume (I)	Working Pressure (bar)	
HR18	11	3500	3000	250	80	17	2,3	26	ions
HR22	11	3500	3000	250	83	21	3,5	26	ndii
HR35	11	3500	1500	250	81	26	4,5	26	8
HR50	11	3500	1500	250	80	35	5	26	bee
HR65	11	3000	1500	250	81	53	7,5	26	an s
HR80	11	3000	1500	250	83	61	9	26	la E
HR110	11	2500	1500	250	82	73	13,5	26	omir i
HR150	11	2500	1500	250	80	87	15	26	n n
HR175	21	2500	1500	200	86	115	21	26	eq
HR200	21	2500	1500	200	88	135	26	17	All data based on nominal fan speed conditions
HR320	21	1500	1500	200	94	180	37	17	lata
HR490	21	1450	1450	200	98	232	51	17	₹

DIMENSIONS

Model Size	A	В	C (approx.)	D	E	F	G	Н	J	K	L	M
HR18	391	450	300	324	107	40	G1	392	180	220	M8	ø14
HR22	402	440	330	328	123	49	G1	382	240	280	M8	ø14
HR35	496	600	375	427	105	36	G1 1/4	542	180	220	M8	ø14
HR50	601	700	365	532	104	36	G1 1/4	638	180	220	M8	ø14
HR65	613	690	395	538	123	48	G1 1/4	632	240	280	M10	ø14
HR80	666	790	365	583	123	43	G1 1/4	732	240	280	M10	ø14
HR110	791	940	480	668	205	83	G1 1/2	882	340	380	M10	ø14
HR150	884	990	490	715	255	85	SAE 2"	932	340	380	M10	ø14
HR175	992	1040	515	820	255	82	SAE 2"	982	340	380	M10	ø14
HR200	989	1090	540	806	261	79	SAE 2"	1032	410	450	M12	ø14
HR320	1220	1240	560	1001	296	77	SAE 3"	1182	410	450	M12	ø14
HR490	1524	1340	560	1306	296	78	SAE 3"	1282	410	450	M12	ø14

ORDERING INFORMATION

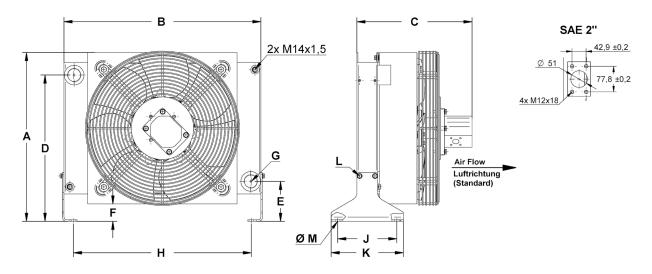
ONDERMINO IMI O	KWAIION		
Serial Code: Model Size:	Optional Custom Features:		
HR			
	with:	without:	
	with Blower Fan (B1	without Motor	r Mi

with Blower Fan with Resistplast Coating PTFE Based Coating with large Support Feet [B] [+R] [+T] [+LF] without Motor, without Fan [-FM] Cooler Only Cooler without Paint without Support Feet

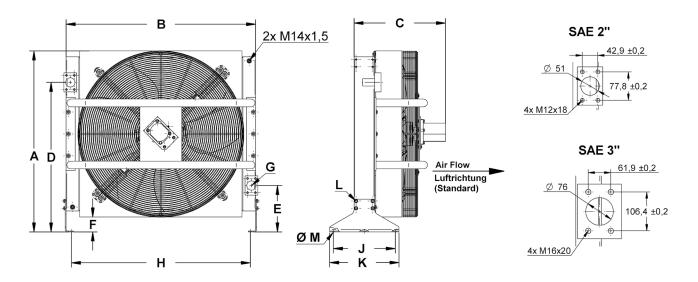
Rugged Environment Heat Exchanger, 100 KW, sucking Hydraulic fan -> **HR110**Rugged Environment Heat Exchanger, 190 KW, blowing Hydraulic fan -> **HR200B** Order Code Example:

GLOBAL STANDARD AKG-Line HR PAKG®

COOLER DIMENSIONS HR18 TO HR150



COOLER DIMENSIONS HR175 TO HR490



STANDARD SCOPE OF SUPPLY OF OIL-TO-AIR COOLING SYSTEM

Cooler made of painted aluminium

Plastic fan

Fan-shroud, fingerguard, support feet and motorholder all made of steel (chromated or powder coated)

Hydraulic motor



AKG – A STRONG GLOBALLY INTEGRATED GROUP OF COMPANIES


AKG is a globally leading supplier of highperformance coolers and heat exchangers as well as customised system solutions that comply with the highest quality standards.

On a world-wide scale 2,500 employees work at 11 manufacturing facilities located in Germany, France, Latvia, Turkey, the U.S.A., Brasil, China and India. Together with a number of additional oversea sales companies they are on duty around the clock

AKG operates one of the world's largest research, development, measurement and validation centres for cooling solutions and customised

solutions as well as highest engineering and manufacturing competence for more than 100 years.

Your AKG-Partner



Aluminium Coolers – Made by AKG